

pubs.acs.org/JACS Article

A Multi-Objective Active Learning Platform and Web App for Reaction Optimization

Jose Antonio Garrido Torres, Sii Hong Lau, Pranay Anchuri, Jason M. Stevens, Jose E. Tabora, Jun Li, Alina Borovika, Ryan P. Adams, and Abigail G. Doyle*



Cite This: J. Am. Chem. Soc. 2022, 144, 19999-20007



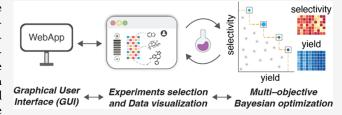
ACCESS I

III Metrics & More

Article Recommendations

s Supporting Information

ABSTRACT: We report the development of an open-source experimental design via Bayesian optimization platform for multi-objective reaction optimization. Using high-throughput experimentation (HTE) and virtual screening data sets containing high-dimensional continuous and discrete variables, we optimized the performance of the platform by fine-tuning the algorithm components such as reaction encodings, surrogate model parameters, and initialization techniques. Having established the framework, we applied the optimizer to real-world test scenarios for



the simultaneous optimization of the reaction yield and enantioselectivity in a Ni/photoredox-catalyzed enantioselective cross-electrophile coupling of styrene oxide with two different aryl iodide substrates. Starting with no previous experimental data, the Bayesian optimizer identified reaction conditions that surpassed the previously human-driven optimization campaigns within 15 and 24 experiments, for each substrate, among 1728 possible configurations available in each optimization. To make the platform more accessible to nonexperts, we developed a graphical user interface (GUI) that can be accessed online through a web-based application and incorporated features such as condition modification on the fly and data visualization. This web application does not require software installation, removing any programming barrier to use the platform, which enables chemists to integrate Bayesian optimization routines into their everyday laboratory practices.

■ INTRODUCTION

Reaction optimization is essential to synthetic chemistry. Typically, an optimization campaign requires the exploration of reaction conditions consisting of multiple categorical and continuous reaction variables, such as catalyst, additive, solvent, temperature, etc. In a synthetic chemistry laboratory, a common optimization strategy involves searching the literature for similar reactions to select components that are anticipated to give a higher chance of success, testing one factor/variable at a time (OFAT or OVAT) to isolate the effect of a single component, and studying the structure—activity relationship to predict better conditions. This approach has served chemists well for reaction optimization, but it neglects interactions between variables that are essential in searching for the global optimum.

Another viable strategy to determine the optimal conditions is to evaluate all possible combinations of the search space. For example, recent advances in high-throughput experimentation (HTE) have allowed chemists to rapidly screen up to thousands of reactions in parallel. However, the number of possible reaction condition configurations scales exponentially as reaction variables vary from tens to thousands of components. As a result, given limited time and material resources, evaluating the entire condition space is often inefficient from an economic and environmental standpoint.

The simultaneous improvement of multiple reaction objectives adds another layer of complexity to the existing multidimensional challenge in reaction optimization.³ In fact, many optimization problems in chemistry, both in academia and the chemical industry, require simultaneous optimization of two or more reaction objectives.⁴ Examples of these objectives are yield, selectivity (regio-, site-, enantio-, chemo-), cost, environmental sustainability, and properties of products. An example of multi-objective optimization in chemistry is shown in Figure 1A.5 In many cases, there is no single solution to multi-objective optimizations such as this one. Instead, locating a set of nondominated optimal conditions, or the Pareto front, requires balancing the tradeoffs in the objectives.⁶ In other words, the improvement of one objective is sometimes only possible at the expense of other objectives, which makes the identification of global maxima in a condition search space much more challenging.

Received: August 12, 2022 Published: October 19, 2022





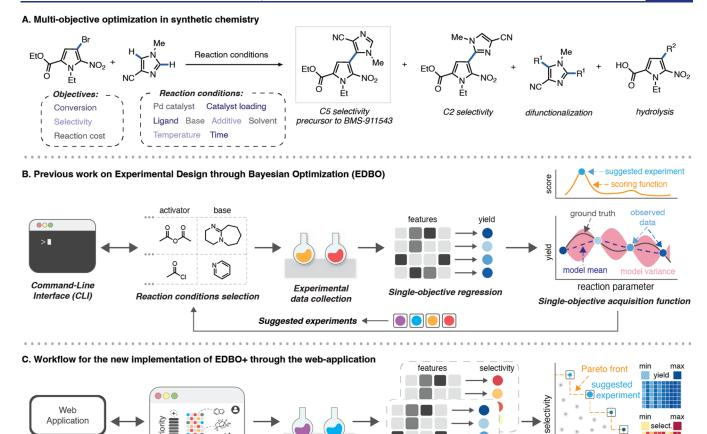


Figure 1. (A) Example of a multi-objective optimization problem in chemistry. R^1 = pyrrole fragment, R^2 = imidazole fragment or Br. (B) Previous workflow: single-objective experimental design via Bayesian optimization (EDBO). (C) Current workflow: multi-objective reaction optimization framework using EDBO+ through its web application.

Experimental

data collection

Suggested experiments <

In the last decade, data science and machine learning methods have been applied to address numerous challenges in synthetic chemistry, such as multistep synthetic planning, 7–9 prediction of reaction outcomes, 10,11 automated synthesis, 12–14 and drug design and discovery. 15,16 There have also been important advances in applying machine learning methods to reaction optimization, 17,18 building off of data science tools such as partial or full factorial design of experiments (DOE). 19–22 Recently, our group developed experimental design via Bayesian optimization (EDBO), a platform for Bayesian reaction optimization for chemical synthesis (Figure 1B). 18 Bayesian optimization (BO) is a global optimization algorithm that can interpolate response surfaces by evaluating only a small subset of total possible combinations, thus minimizing requirements to generate a large number of experimental observations. 23,24

Data visualization and

reaction conditions selection

Graphical User

Interface (GUI)

However, EDBO can only perform single-objective optimization, and limited effort thus far has been reported for the application of active learning strategies like BO to the simultaneous optimization of multiple objectives in synthetic chemistry. Aspuru-Guzik and co-workers developed Chimera and Gryffin, packages for multi-objective optimization that combine the concepts of a priori scalarizing with lexicographic approaches. The same group, in collaboration

with Hein, Sigman, and Merck, later demonstrated its utility in autonomous process optimization of stereoselective Suzuki–Miyaura coupling. The group of Jensen and Jamison also applied multi-objective BO to a computer-proposed multistep synthesis of small molecule sonidegib on an automated robotic flow platform. However, these tool are less accessible to nonexperts and lack valuable functionality such as the ability to visualize output predictions and modify condition space during the course of an optimization campaign. Recently, the Vlacho group developed NEXTorch, However, its application in multi-objective optimization was only demonstrated using a search space consisting of continuous variables.

yield

Multi-objective acquisition function

vield

features

Multi-objective regression

These important advances notwithstanding, for these tools to be integrated with the current synthetic chemistry practices, it is essential to develop machine learning surrogate models that are not only tuned, validated, and tested on synthetic experimental chemistry data but also provide improved accessibility and functionality tailored to reaction optimization.³³ For example, enhancements related to augmentation of the condition space on the fly (adding or removing reaction condition configurations), data visualization, and access to the predictive estimates of the surrogate models can enable the adoption of Bayesian tools in chemistry. Furthermore, the

requirement of prior coding knowledge is a major obstacle for most synthetic chemists to apply BO in their day-to-day laboratory activities.

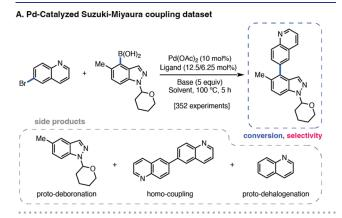
Herein, we report EDBO+, an open-source multi-objective active learning platform based on Bayesian theory, and its accompanying web application (https://www.edbowebapp. com/) (Figure 1C). Several features have been incorporated into EDBO+ including the ability to modify the reaction condition space during an optimization campaign (see the Supporting Information) and the inclusion of visualizations of model predictions and uncertainties. The online platform can be accessed through a web browser, removing the requirement for any software installation, which would allow users with limited programming experience to adopt single- and multiobjective BO. In this work, we use HTE and virtual screening data sets to optimize the performance of EDBO+ by finetuning the algorithm components such as reaction encodings, surrogate model parameters, and initialization techniques. We then apply EDBO+ to a real-world test case—a Ni/ photoredox-catalyzed enantioselective cross-electrophile coupling of styrene oxides with two different aryl iodide substrates.

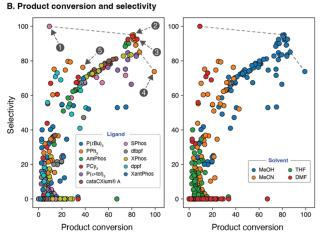
RESULTS AND DISCUSSION

General Workflow. The general workflow for EDBO+ begins with input from the synthetic chemist on identifying (a) the reaction condition space (e.g., catalysts, temperatures, and concentrations) that will be explored in the optimization campaign, (b) the featurization for categorical variables (i.e., mathematical representation of the reaction components), (c) the objectives and accompanying thresholds to be optimized, and (d) the number of experiments to be evaluated in parallel per round (batch size). This initial search space can be modified at any stage of the optimization (expanding or reducing the number of components to consider). Once these are defined, EDBO+ will suggest an initial set of experimental conditions (following an initialization method, see the Optimizer Development Section). After completing the suggested experiments in the laboratory, the chemist introduces the outputs of these experiments (e.g., yields and selectivities) back into the platform. EDBO+ builds a regression model using the experimental data and predicts the target objectives for all the remaining untested conditions included in the reaction condition space. Next, an acquisition function ranks the untested conditions based on model predictions and recommends the next set of conditions for experimental evaluation to close the active learning cycle. Iterations of the active learning cycle will increase the accuracy of the regression predictions by providing EDBO+ with more experimental observations, ultimately improving the predictions of the surrogate model. This workflow can be executed through either a command-line interface or a web-based application for single- and multi-objective optimizations.

Optimizer Development. To optimize the performance of EDBO+ (e.g., initialization methods, featurization techniques, and acquisition function), we selected two highdimensional screening data sets: (a) Pd-catalyzed Suzuki-Miyaura coupling³⁴ and (b) Pd-catalyzed C-H arylation¹⁸ as ground truth. The condition space for these two data sets consists of a combination of continuous (e.g., temperature and concentration) and categorical (e.g., solvent, base, and ligand) variables. The Pd-catalyzed Suzuki-Miyaura cross coupling^{35,36} data set involves the reaction of indazole-containing boronic acid and 6-bromoguinoline, in which the objectives are

to maximize the conversion and selectivity simultaneously (Figure 2A).³⁴ Heteroaromatic biaryls are attractive scaffolds





C. Experimental conditions for selected experiments in B

Entry	Ligand	Ligand (equiv)	Base	Solvent	% Conv.ª	% Select.
1	SPhos	0.0625	NaOH	DMF	9%	100%
2	PPh_3	0.125	KOAc	MeOH	82%	95%
3	PCy ₃	0.125	Cs ₂ CO ₃	MeOH	85%	93%
4	PPh_3	0.125	NaOH	MeOH	99%	74%
5	PPh ₃	0.125	CsF	MeCN	38%	76 %

Figure 2. Overview of the Pd-catalyzed Suzuki-Miyaura coupling data set. (A) Schematic representation of the reaction and its components along with the desired and side products. aconversion = (total product)/(total product + remaining starting material)*100%, bselectivity = (desired product)/(total products)*100%. (B) Ground truth scatter plots for the two objectives in this reaction (product conversion and selectivity) color-coded by (left) ligand and (right) solvent. The dashed gray lines show the connections for the set of "noninferior" solutions in the objective space (Pareto optimal solutions). (C) Experimental conditions for labeled experiments in (B).

due to their prevalence in bioactive molecules, 37,38 but their preparation via cross coupling is often accompanied by homocoupling, protodeboronation, and protodehalogenation, as captured in the selectivity objective. 39-41 This data set consists of 352 data points, including 11 ligands, 4 solvents, and 8 bases.

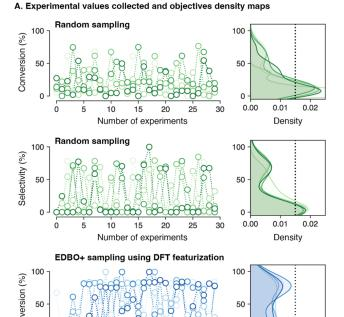
The second HTE data set consists of 1728 total conditions (12 ligands, 4 solvents, 4 bases, 3 temperatures, and 3 concentrations) for the Pd-catalyzed C-H arylation of N1methyl-1H-imidazole-4-carbonitrile and 1-bromo-2-fluorobenzene (see ref 18). In this case, we set the optimization goal to be finding reaction conditions that maximize reaction yield while minimizing the overall cost of the reaction. To extend the range of applicability, we also tested the performance of EDBO+ against a virtual-experimentation data set built for nucleophilic substitution reactions, 42 which exclusively contains continuous variables (see the Supporting Information).

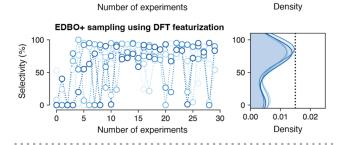
Using all three data sets, we found that optimal optimization performance can be achieved using a Gaussian process surrogate model and q-Expected HyperVolume Improvement (q-EHVI) as the acquisition function (see the Supporting Information).43 q-EHVI has been shown to maximize the hypervolume of predicted experimental outputs with respect to the Pareto and is intrinsically formulated to be efficient for batch sampling. Independent of the featurization methods used, q-EHVI is found to be optimal when compared to other common acquisition functions such as upper confidence bound (UCB) and ε -greedy (see the Supporting Information). It requires fewer experiments to find the optimal values and achieves the highest rate of hypervolume expansion at the end of the optimization campaign. The hypervolume indicator is one of the most used set-quality indicators in multi-objective optimization problems since it allows evaluation of the performance of optimizers by considering the diversity, spread, and proximity of the collected experimental values to the Pareto front.

Next, we compared the performance of EDBO+ for the Suzuki-Miyaura data set using different featurization methods: (a) one-hot encoding (OHE), which creates a new variable for each categorical feature, (b) quantum mechanics-based features from density functional theory (DFT) calculations, and (c) chemical informatics-based features using Mordred featurization. 44 To visualize the distribution of the objective values for this reaction, we color-coded the data points in Figure 2B according to the two categorical variables in this data set: ligands (left panel) and solvents (right panel). Interestingly, we observe that no single ligand dominates the Pareto front (see Figure 2B,C). From an algorithm design standpoint, this allows us to test the performance of EDBO+ on data that can be represented either as discrete or continuous, depending on the featurization. On the other hand, methanol (MeOH) appeared to populate the Pareto front as the optimal solvent for this transformation.

For each of the three featurization methods, we completed five optimization campaigns starting from different initial experimental conditions. First, we analyzed the distribution of conversion and selectivity values at each step of the optimization campaigns (Figure 3A). The left panels in Figure 3A show the evolution of the objective values in each of the five optimization runs, and the right panels indicate the density of the objective values after completing these campaigns (after 30 experiments). The density plots obtained using the random sampling (Figure 3A, in green) show that, in the absence of a predictive model, there is a high probability of finding low yield and selectivity values in this data set. In contrast, the probability of obtaining optimal conditions (with higher yield and selectivity) is increased when using EDBO+ sampling and DFT featurization (see blue density plots in Figure 3A). We observe this trend for all three featurization methods and in all three data sets (see the Supporting Information).

To obtain a deeper understanding of the algorithm's performance when using different featurization methods, we measured the hypervolume covered by the collected





20 25

10

15

0

0.00

0.01

0.02

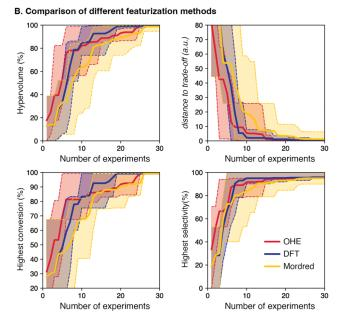


Figure 3. Optimizer performance as a function of the featurization method. (A) Conversion and selectivity values at each step of the optimization campaigns when using DFT featurization (in blue) and random sampling (in green) are shown in the left panels, while the right panels show their corresponding distribution of conversion and selectivity over the 30 experiments collected for each run. Different color shades are used to distinguish the five different optimization

Figure 3. continued

campaigns. (B) Normalized hypervolume, minimum distance to tradeoff experimental values, highest conversion, and selectivity as a function of the collected experimental values, averaged over five runs with seeded initialization. The solid lines indicate the average, and the shaded areas represent the upper and lower values at each stage of the optimization campaign.

experimental values at each optimization step (Figure 3B). In addition, we tracked the minimum distance from any collected experimental output to the high-tradeoff experimental value (in the knee region of the Pareto front, see ref 45) as well as the maximum values for conversion and selectivity collected at each step of the optimization. We found that DFT-encoded features provide slightly improved performance over other featurization methods, suggesting experimental conditions with optimal conversion and selectivity values (above 90%) in earlier stages compared to the optimizations using OHE and

Mordred featurization. This is consistent with the single-objective optimization results previously obtained with EDBO. We also note that the DFT featurization displays the lowest variance (difference between the upper and lower bounds at each step, highlighted by the shaded regions in Figure 3B), showing its robustness against the selection of the initial experiments. 46

Another important consideration in the success of optimization is the choice of the initial conditions to start the optimization campaign. We illustrate the impact of the initialization method using the Pd-catalyzed C–H arylation data set (see ref 18). The values for yield and cost for this HTE data set are presented in Figure 4A. We tested the performance of the algorithm when the optimization campaigns are initialized using the centroidal Voronoi tessellation (CVT), Latin hypercube sampling (LHS), and random sampling methods. We assessed the performance of the different methods and batch sizes using the dominated hypervolume

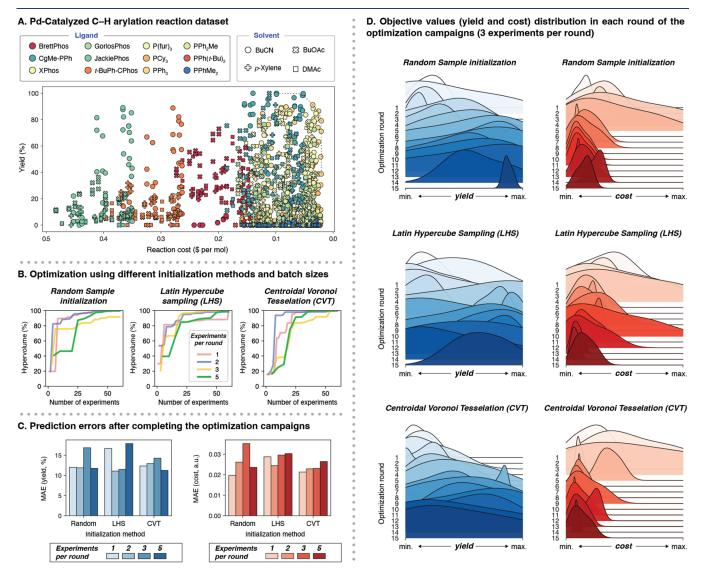


Figure 4. Model performance for the Pd-catalyzed C-H arylation data set. (A) Overview of the objective (yield and cost) values; the dashed lines highlight the Pareto front. The different ligands are color-coded, while different symbols are used to distinguish between solvents. (B) Hypervolume covered by the experimental values collected at each stage of the optimization campaign when using different initialization methods and batch sizes. (C) Mean absolute error (MAE) for the different initialization methods and batch sizes. (D) Distribution of yield (in blue) and cost (in red) values at each optimization step when initializing the optimizations using the different sampling methods.

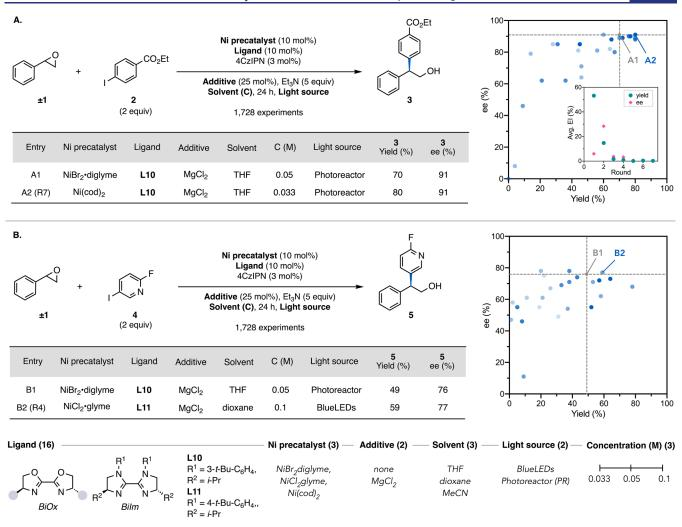


Figure 5. Applications of EDBO+: Ni/photoredox-catalyzed enantioselective cross-electrophile coupling of styrene oxides and aryl iodides. DFT featurization for the ligand and OHE for other variables, CVT initialization, and three experiments per round. Gray spots show data points collected using previously optimized conditions, and the shades of the blue spots show the progress of the optimization (darker spots represents data points collected later in the campaign). The inset plot in (A) shows the average expected improvement values for yield and ee at each round of the optimization.

metric (Figure 4B). On average, the LHS and CVT methods display a higher rate of hypervolume expansion and lower mean absolute error (MAE) than the random sampling method (Figure 4B,C).

In Figure 4D, we show the distribution of the yield and cost values of the experimental conditions for the different initialization methods using three experiments per round. A similar sampling pattern is found for all initialization methods: (1) an exploratory phase in the first rounds of the optimizations, collecting a wide range of objective values, followed by (2) exploitation behavior, with a narrow distribution of objective values closer to the optimal regions (see Figure 4D). This indicates that the algorithm can suggest optimal values starting from a variety of initial experiments, showing that the combination of the q-EHVI acquisition function with the Gaussian Process Regression (GPR) hyperparameters provides a good balance between exploration and exploitation. In addition, we have also tested the possibility of reducing the number of dimensions that are varied in each round by using the top-priority experimental conditions suggested by EDBO+ to constrain the search space. This approach could facilitate simpler experimental setups while still

making use of the q-EHVI acquisition function in EDBO+ (see the Supporting Information).

Application of EDBO+. Having established an optimized framework for EDBO+ on the HTE data sets, we sought to apply EDBO+ to a real-world test case for the simultaneous optimization of multiple objectives. Recently, our lab developed an enantioselective cross-electrophile coupling of styrene oxides and aryl iodides via the merger of nickel and photoredox catalysis.⁴⁷ This transformation generates enantioenriched 2,2-diarylalcohols, which could be readily derivatized into chiral 1,1-diarylalkanes, an important medicinally relevant motif found in pharmaceuticals such as tolterodine, sertraline, and podophyllotoxins. ^{48–50} This reaction presented an ideal test case of EDBO+ for the optimization of both yield and enantioselectivity simultaneously as a yield-ee tradeoff presented a hurdle in our previous optimization campaign. In fact, the tradeoff between yield and stereoselectivity has been a longstanding challenge in enantioselective reactions, yet the two objectives must be optimized concertedly. In this study, we selected two examples to evaluate: the first example involves the model substrate, styrene oxide 1 and 4iodobenzoate 2, and the second is with a challenging heteroaryl

iodide, 2-fluoro-5-iodopyridine 4, from the scope studies. The reaction condition space that we selected comprised 3 nickel precatalysts, 16 bioxazoline and biimidazoline ligands, 2 additives, 3 solvents, 3 concentrations, and 2 light sources to give a total space of 1,728 possible configurations.

We carried out multi-objective Bayesian optimization using DFT-encoded features for the ligands, running three experiments in parallel per batch, with initial experiments selected using CVT initialization. The optimizer surpassed the benchmark result within seven rounds of optimization (24 reactions), affording an improved yield of 80% at the same enantioselectivity (91% ee, Figure 5A). In comparison, the previously reported conditions for the synthesis of 3 were identified via a one-factor-at-a-time (OFAT) method and afforded 70% yield and 91% ee after roughly 500 experiments. However, it is important to note that this comparison between the number of experiments to obtain the optimal result does not take into consideration that the optimal ligand L10 was not available during the earliest phases of our human-driven optimization campaign. Nevertheless, this example showcases the potential of EDBO+ to identify conditions close to or at the Pareto front and outperforms the previously human-drive optimization campaign by evaluating only a small subset of the total possible configurations.

In reaction discovery, the optimal conditions identified for the model substrate are often applied to a broad range of substrates to evaluate the generality of the method. However, the optimal conditions for one substrate do not always translate to more complex or different variants. In our previous study, the conditions optimized for the model reaction to generate 3 afforded 49% yield and 76% ee for the coupling between styrene oxide 1 and pyridyl iodide 4.48 Without pretraining EDBO+ with prior experimental data, we optimized the reaction of 2 within the same condition space. We found that within 4 rounds of optimization (15 reactions), EDBO+ identified conditions that afforded higher yield and enantioselectivity (59% yield, 77% ee, Figure 5B). These conditions are unique in that they feature a different ligand (biimidazolines L10 and L11 feature the same isopropyl substituents but vary in the aniline moiety), solvent, nickel precatalyst, solvent, concentration, and light source when compared to the previously optimized condition. This presented a case where Bayesian optimization learned about interactions between variables that would not typically be identified in a OFAT optimization campaign.

Optimizer Features and User Interface. Given the potential utility of this multi-objective optimization tool for reaction development efforts, we wanted to make the algorithm more accessible to practicing synthetic chemists. To this end, we developed EDBOApp (https://www.edbowebapp.com), a web application supported by a cloud-computing platform. No prior programming or coding experience is required to use the web application.

We also incorporated a number of functions into the workflow to make EDBO+ amenable to human-in-the-loop intervention and decision-making. First, the ability to modify the condition space during an optimization campaign allows users to alter the search space by either adding or removing reaction components or dimensions. To illustrate this feature, we performed optimization of the Pd-catalyzed C-H arylation data set on a reduced ligand space, followed by expansion of the ligand space, and compared this optimization campaign to optimization starting with the full search space (see the

Supporting Information). Second, we added a data visualization tool that shows the objective predictions and uncertainties across all conditions throughout the optimization. This function enables chemists to track the expected improvement (EI) of the target objectives at any stage of the optimization and informs when to terminate the optimization campaign. For instance, the small average EI of yield and ee (~1%) toward the end of the optimization for the Ni/ photoredox coupling with styrene oxide 1 and aryl iodide 2 indicates significant diminishing return to performing additional experiments (see Figure 5a, inset).

To improve the functionality and adaptability of the framework, we also incorporated the ability to select different batch sizes based on constraints in experimental set up and accessibility of material resources. Thresholds can be applied to the objectives to prioritize one reaction objective over the others or to focus on specific regions of the Pareto front. Finally, previous experimental data can be imported into EDBO+ to pretrain the surrogate model, giving the user a head start in the optimization process. These features, available in the EDBO+ package via command-line or graphic user interface, are intended to provide flexibility as each individual or process has distinct requirements.

CONCLUSIONS

We report the development of EDBO+, an open-source multiobjective optimization platform, and an accompanying web application that allows chemists to apply Bayesian optimization methods into everyday synthetic chemistry practices. The framework relies on building a surrogate machine learning model by combining the predictive estimates with acquisition functions that balance the exploration/exploitation tradeoff of single- and multi-objective optimizations. EDBO+ was tested on a selection of data sets that include both categorical and continuous reaction dimensions to identify surrogate model configurations that could be broadly applicable to optimization problems in synthetic chemistry. In a real-world test case of a Ni/photoredox-catalyzed enantioselective cross-electrophile coupling of styrene oxides with aryl iodides, the optimizer identified conditions that surpassed the originally reported conditions within 15 and 24 experiments (for two different aryl iodide substrates) among a total of 1728 possible conditions. Further investigations will focus on exploring the use of recommender systems for the expansion of the reaction condition space and its application in autonomous process optimization.

ASSOCIATED CONTENT

Supporting Information

The Supporting Information is available free of charge at https://pubs.acs.org/doi/10.1021/jacs.2c08592.

Experimental details, optimization studies, characterization data, and visual user guide for the web app (PDF)

AUTHOR INFORMATION

Corresponding Author

Abigail G. Doyle - Department of Chemistry & Biochemistry, University of California, Los Angeles, California 90095, *United States;* orcid.org/0000-0002-6641-0833; Email: agdoyle@chem.ucla.edu

Authors

- Jose Antonio Garrido Torres Department of Chemistry, Princeton University, Princeton, New Jersey 08544, United States; Ocid.org/0000-0002-1727-0862
- Sii Hong Lau Department of Chemistry, Princeton University, Princeton, New Jersey 08544, United States; Department of Chemistry & Biochemistry, University of California, Los Angeles, California 90095, United States; orcid.org/0000-0002-2178-0187
- Pranay Anchuri Center of Information Technology Policy, Princeton University, Princeton, New Jersey 08544, United States; ocid.org/0000-0003-4377-5036
- Jason M. Stevens Chemical Process Development, Bristol Myers Squibb, New Brunswick, New Jersey 08901, United States; orcid.org/0000-0003-1671-1539
- Jose E. Tabora Chemical Process Development, Bristol Myers Squibb, New Brunswick, New Jersey 08901, United States
- Jun Li Chemical Process Development, Bristol Myers Squibb, New Brunswick, New Jersey 08901, United States; orcid.org/0000-0002-0594-7143
- Alina Borovika Chemical Process Development, Bristol Myers Squibb, New Brunswick, New Jersey 08901, United States
- Ryan P. Adams Department of Computer Science, Princeton University, Princeton, New Jersey 08544, United States

Complete contact information is available at: https://pubs.acs.org/10.1021/jacs.2c08592

Author Contributions

*J.A.G.T., S.H.L., and P.A. contributed equally to this work.

The authors declare no competing financial interest.

Notes

The authors declare no competing financial interest.

The command-line interface of EDBO+ used to create and optimize reaction conditions presented in this work, along with the scripts to analyze the performance of the optimizer, is available in the following GitHub repository: https://github.com/doyle-lab-ucla/edboplus.

We developed EDBOWebApp, a web application that makes the Bayesian optimizer more accessible to users with limited knowledge of programming languages. This web application can be accessed at https://www.edbowebapp.com/ through a web browser. The back-end is supported by a cloud-computing platform to perform the computations required for creating and optimizing reaction conditions. This makes our routines accessible through any device that enables web browsing without having to install any software or packages.

ACKNOWLEDGMENTS

This work was supported financially by NSF through the Center for Computer Assisted Synthesis C-CAS (CHE-1925607), Bristol-Myers Squibb through the Princeton Catalysis Initiative, and the Dreyfus Program for Machine Learning in the Chemical Sciences and Engineering. J.A.G.T. and P.A. acknowledge the support from the Schmidt DataX Fund at Princeton University made possible through a major gift from Schmidt Futures Foundation. J.A.G.T and A.G.D. acknowledge the support of Azure cloud computing credits at Princeton University made possible through a gift from Microsoft Corporation. The authors thank Neal Sach (Pfizer)

and Paul Richardson (Pfizer) for kindly providing the Pd-catalyzed Suzuki—Miyaura HTE data set included in this work.

REFERENCES

- (1) Cernak, T.; Gesmundo, N. J.; Dykstra, K.; Yu, Y.; Wu, Z.; Shi, Z.-C.; Vachal, P.; Sperbeck, D.; He, S.; Murphy, B. A.; Sonatore, L.; Williams, S.; Madeira, M.; Verras, A.; Reiter, M.; Lee, C. H.; Cuff, J.; Sherer, E. C.; Kuethe, J.; Goble, S.; Perrotto, N.; Pinto, S.; Shen, D.-M.; Nargund, R.; Balkovec, J.; Devita, R. J.; Dreher, S. D. Microscale High-Throughput Experimentation as an Enabling Technology in Drug Discovery: Application in the Discovery of (Piperidinyl)-Pyridinyl-1H-Benzimidazole Diacylglycerol Acyltransferase 1 Inhibitors. J. Med. Chem. 2017, 60, 3594–3605.
- (2) Häse, F.; Roch, L. M.; Aspuru-Guzik, A. Chimera: Enabling Hierarchy Based Multi-Objective Optimization for Self-Driving Laboratories. *Chem. Sci.* **2018**, *9*, 7642–7655.
- (3) Mariette, A.; Rahul, K.Efficient Learning Machines: Theories, Concepts, and Applications for Engineers and System Designers; Springer Nature, 2015.
- (4) Rangaiah, G. P.; Feng, Z.; Hoadley, A. F. Multi-Objective Optimization Applications in Chemical Process Engineering: Tutorial and Review. *Processes* **2020**, *8*, No. 508.
- (5) Fox, R. J.; Cuniere, N. L.; Bakrania, L.; Wei, C.; Strotman, N. A.; Hay, M.; Fanfair, D.; Regens, C.; Beutner, G. L.; Lawler, M.; Lobben, P.; Soumeillant, M. C.; Cohen, B.; Zhu, K.; Skliar, D.; Rosner, T.; Markwalter, C. E.; Hsiao, Y.; Tran, K.; Eastgate, M. D. C—H Arylation in the Formation of a Complex Pyrrolopyridine, the Commercial Synthesis of the Potent JAK2 Inhibitor, BMS-911543. *J. Org. Chem.* **2019**, *84*, 4661–4669.
- (6) Alessio, I.; Philippe, N.Multi-Criteria Decision Analysis: Methods and Software; John Wiley & Sons, 2013.
- (7) Segler, M. H. S.; Preuss, M.; Waller, M. P. Planning Chemical Syntheses with Deep Neural Networks and Symbolic AI. *Nature* **2018**, 555, 604–610.
- (8) Coley, C. W.; Green, W. H.; Jensen, K. F. Machine Learning in Computer-Aided Synthesis Planning. *Acc. Chem. Res.* **2018**, *51*, 1281–1289
- (9) Szymkuć, S.; Gajewska, E. P.; Klucznik, T.; Molga, K.; Dittwald, P.; Startek, M.; Bajczyk, M.; Grzybowski, B. A. Computer-Assisted Synthetic Planning: The End of the Beginning. *Angew. Chem., Int. Ed.* **2016**, *55*, 5904–5937.
- (10) Wei, J. N.; Duvenaud, D.; Aspuru-Guzik, A. Neural Networks for the Prediction of Organic Chemistry Reactions. *ACS Cent. Sci.* **2016**, 2, 725–732.
- (11) Coley, C. W.; Barzilay, R.; Jaakkola, T. S.; Green, W. H.; Jensen, K. F. Prediction of Organic Reaction Outcomes Using Machine Learning. ACS Cent. Sci. 2017, 3, 434–443.
- (12) Steiner, S.; Wolf, J.; Glatzel, S.; Andreou, A.; Granda, J. M.; Keenan, G.; Hinkley, T.; Aragon-Camarasa, G.; Kitson, P. J.; Angelone, D.; Cronin, L. Organic Synthesis in a Modular Robotic System Driven by a Chemical Programming Language. *Science* **2019**, 363, No. eaav2211.
- (13) Kitson, P. J.; Marie, G.; Francoia, J.-P.; Zalesskiy, S. S.; Sigerson, R. C.; Mathieson, J. S.; Cronin, L. Digitization of Multistep Organic Synthesis in Reactionware for On-Demand Pharmaceuticals. *Science* **2018**, *359*, 314–319.
- (14) Coley, C. W.; Thomas, D. A., III; Lummiss, J. A. M.; Jaworski, J. N.; Breen, C. P.; Schultz, V.; Hart, T.; Fishman, J. S.; Rogers, L.; Gao, H.; Hicklin, R. W.; Plehiers, P. P.; Byington, J.; Piotti, J. S.; Green, W. H.; Hart, A. J.; Jamison, T. F.; Jensen, K. F. A Robotic Platform for Flow Synthesis of Organic Compounds Informed by AI Planning. *Science* 2019, 365, No. eaax1566.
- (15) Ma, J.; Sheridan, R. P.; Liaw, A.; Dahl, G. E.; Svetnik, V. Deep Neural Nets as a Method for Quantitative Structure—Activity Relationships. *J. Chem. Inf. Model.* **2015**, *55*, 263–274.
- (16) Chen, H.; Engkvist, O.; Wang, Y.; Olivecrona, M.; Blaschke, T. The Rise of Deep Learning in Drug Discovery. *Drug Discovery Today* **2018**, 23, 1241–1250.

- (17) Zhou, Z.; Li, X.; Zare, R. N. Optimizing Chemical Reactions with Deep Reinforcement Learning. ACS Cent. Sci. 2017, 3, 1337–1344.
- (18) Shields, B. J.; Stevens, J.; Li, J.; Parasram, M.; Damani, F.; Alvarado, J. I. M.; Janey, J. M.; Adams, R. P.; Doyle, A. G. Bayesian Reaction Optimization as a Tool for Chemical Synthesis. *Nature* **2021**, *590*, 89–96.
- (19) Weissman, S. A.; Anderson, N. G. Design of Experiments (DoE) and Process Optimization. A Review of Recent Publications. *Org. Process Res. Dev.* **2015**, *19*, 1605–1633.
- (20) Lee, R. Statistical Design of Experiments for Screening and Optimization. *Chem. Ing. Tech* **2019**, *91*, 191–200.
- (21) Murray, P. M.; Bellany, F.; Benhamou, L.; Bučar, D.-K.; Tabor, A. B.; Sheppard, T. D. The Application of Design of Experiments (DoE) Reaction Optimisation and Solvent Selection in the Development of New Synthetic Chemistry. *Org. Biomol. Chem.* **2016**, *14*, 2373–2384
- (22) Carlson, R.; Carlson, J. E.Design and Optimization in Organic Synthesis; Elsevier: Amsterdam, 2005.
- (23) Snoek, J.; Larochelle, H.; Adams, R. P. Practical Bayesian Optimization of Machine Learning Algorithms. In. *Adv. Neural Inf. Process. Syst.* **2012**, 2951–2959.
- (24) Shahriari, B.; Swersky, K.; Wang, Z.; Adams, R. P.; Freitas, N. de. Taking the Human Out of the Loop: A Review of Bayesian Optimization. *Proc. IEEE* **2016**, *104*, 148–175.
- (25) Jumbam, D. N.; Skilton, R. A.; Parrott, A. J.; Bourne, R. A.; Poliakoff, M. The Effect of Self-Optimisation Targets on the Methylation of Alcohols Using Dimethyl Carbonate in Supercritical CO₂. *J. Flow Chem.* **2012**, *2*, 24–27.
- (26) McMullen, J. P.; Jensen, K. F. An Automated Microfluidic System for Online Optimization in Chemical Synthesis. *Org. Process Res. Dev.* **2010**, *14*, 1169–1176.
- (27) Krishnadasan, S.; Brown, R. J. C.; deMello, A. J.; deMello, J. C. Intelligent Routes to the Controlled Synthesis of Nanoparticles. *Lab Chip* **2007**, *7*, 1434–1441.
- (28) Häse, F.; Aldeghi, M.; Hickman, R. J.; Roch, L. M.; Aspuru-Guzik, A. Gryffin: An Algorithm for Bayesian Optimization of Categorical Variables Informed by Expert Knowledge. *Appl. Phys. Rev.* **2021**, *8*, No. 031406.
- (29) Christensen, M.; Yunker, L. P. E.; Adedeji, F.; Häse, F.; Roch, L. M.; Gensch, T.; Gomes, G.; dos, P.; Zepel, T.; Sigman, M. S.; Aspuru-Guzik, A.; Hein, J. E. Data-Science Driven Autonomous Process Optimization. *Commun. Chem.* **2021**, *4*, No. 112.
- (30) Nambiar, A. M. K.; Breen, C. P.; Hart, T.; Kulesza, T.; Jamison, T. F.; Jensen, K. F. Bayesian Optimization of Computer-Proposed Multistep Synthetic Routes on an Automated Robotic Flow Platform. *ACS Cent. Sci.* **2022**, *8*, 825–836.
- (31) Wang, Y.; Chen, T.-Y.; Vlachos, D. G. NEXTorch: A Design and Bayesian Optimization Toolkit for Chemical Sciences and Engineering. J. Chem. Inf. Model. 2021, 61, 5312–5319.
- (32) Paszke, A.; Gross, S.; Massa, F.; Lerer, A.; Bradbury, J.; Chanan, G.; Killeen, T.; Lin, Z.; Gimelshein, N.; Antiga, L.; Desmaison, A.; Köpf, A.; Yang, E.; DeVito, Z.; Raison, M.; Tejani, A.; Chilamkurthy, S.; Steiner, B.; Fang, L.; Bai, J.; Chintala, S. PyTorch: An Imperative Style, High-Performance Deep Learning Library. *Adv. Neutral Inform. Process. Syst.* 2019, 32, 8024–8035.
- (33) Beker, W.; Roszak, R.; Wołos, A.; Angello, N. H.; Rathore, V.; Burke, M. D.; Grzybowski, B. A. Machine Learning May Sometimes Simply Capture Literature Popularity Trends: A Case Study of Heterocyclic Suzuki–Miyaura Coupling. *J. Am. Chem. Soc.* **2022**, *144*, 4819–4827.
- (34) Perera, D.; Tucker, J. W.; Brahmbhatt, S.; Helal, C. J.; Chong, A.; Farrell, W.; Richardson, P.; Sach, N. W. A Platform for Automated Nanomole-Scale Reaction Screening and Micromole-Scale Synthesis in Flow. *Science* **2018**, *359*, 429–434.
- (35) Akira, S. Cross-Coupling Reactions Of Organoboranes: An Easy Way To Construct C–C Bonds (Nobel Lecture). *Angew. Chem., Int. Ed.* **2011**, *50*, 6722–6737.

- (36) Blakemore, D.Suzuki-Miyaura Coupling. In *Synthetic Methods in Drug Discovery*; Blakemore, D.; Doyle, P.; Fobian, Y. M., Eds.; Royal Society of Chemistry: 2016; 1, pp 1–69. Chapter 1.
- (37) Vitaku, E.; Smith, D. T.; Njardarson, J. T. Analysis of the Structural Diversity, Substitution Patterns, and Frequency of Nitrogen Heterocycles among U.S. FDA Approved Pharmaceuticals. *J. Med. Chem.* **2014**, *57*, 10257–10274.
- (38) Heravi, M. M.; Zadsirjan, V. Prescribed Drugs Containing Nitrogen Heterocycles: An Overview. RSC Adv. 2020, 10, 44247–44311.
- (39) Billingsley, K. L.; Buchwald, S. L. A General and Efficient Method for the Suzuki–Miyaura Coupling of 2-Pyridyl Nucleophiles. *Angew. Chem., Int. Ed.* **2008**, 47, 4695–4698.
- (40) Cox, P. A.; Reid, M.; Leach, A. G.; Campbell, A. D.; King, E. J.; Lloyd-Jones. Base-Catalyzed Aryl-B(OH)2 Protodeboronation Revisited: From Concerted Proton Transfer to Liberation of a Transient Aryl Anion. *J. Am. Chem. Soc.* **2017**, *139*, 13156–13165.
- (41) Cox, P. A.; Leach, A. G.; Campbell, A. D.; Lloyd-Jones. Protodeboronation of Heteroaromatic, Vinyl, and Cyclopropyl Boronic Acids: PH—Rate Profiles, Autocatalysis, and Disproportionation. J. Am. Chem. Soc. 2016, 138, 9145—9157.
- (42) Domagalski, N. R.; Mack, B. C.; Tabora, J. E. Analysis of Design of Experiments with Dynamic Responses. *Org. Process Res. Dev.* **2015**, *19*, 1667–1682.
- (43) Daulton, S.; Balandat, M.; Bakshy, E. Differentiable Expected Hypervolume Improvement for Parallel Multi-Objective Bayesian Optimization. *Adv. Neutral Inform. Process. Syst.* **2020**, 33, 9851–9864.
- (44) Moriwaki, H.; Tian, Y.-S.; Kawashita, N.; Takagi, T. Mordred: A Molecular Descriptor Calculator. *J. Cheminf.* **2018**, *10*, No. 4.
- (45) Rachmawati, L.; Srinivasan, D. Multiobjective Evolutionary Algorithm with Controllable Focus on the Knees of the Pareto Front. *IEEE Trans. Evol. Comput.* **2009**, *13*, 810–824.
- (46) Pomberger, A.; McCarthy, A. A. P.; Khan, A.; Sung, S.; Taylor, C. J.; Gaunt, M. J.; Colwell, L.; Walz, D.; Lapkin, A. A. The Effect of Chemical Representation on Active Machine Learning towards Closed-Loop Optimization. *React. Chem. Eng.* **2022**, *7*, 1368–1379.
- (47) Lau, S. H.; Borden, M. A.; Steiman, T. J.; Wang, L. S.; Parasram, M.; Doyle, A. G. Ni/Photoredox-Catalyzed Enantioselective Cross-Electrophile Coupling of Styrene Oxides with Aryl Iodides. *J. Am. Chem. Soc.* **2021**, *143*, 15873–15881.
- (48) Hills, C. J.; Winter, S. A.; Balfour, J. A. Tolterodine. *Drugs* **1998**, 55, 813–820.
- (49) McRae, A. L.; Brady, K. T. Review of Sertraline and Its Clinical Applications in Psychiatric Disorders. *Expert Opin. Pharmacother.* **2001**, *2*, 883–892.
- (50) Ameen, D.; Snape, T. J. Chiral 1,1-Diaryl Compounds as Important Pharmacophores. *MedChemComm* **2013**, *4*, 893–907.